Adverse Effects of Topical Nonsteroidal Antiinflammatory Drugs in Older Adults with Osteoarthritis: A Systematic Literature Review

UNA E. MAKRIS, MINNA J. KOHLER, and LIANA FRAENKEL

ABSTRACT. Objective. To systematically review the literature on reported adverse effects (AE) associated with use of topical nonsteroidal antiinflammatory drugs (NSAID) in older adults with osteoarthritis (OA). Methods. A systematic search of Medline (1950 to November 2009), Scopus, Embase, Web of Science, Cochrane databases, Dissertation and American College of Rheumatology meeting abstracts was performed to identify original randomized controlled trials, case reports, observational studies, editorials, or dissertations reporting AE from topical NSAID in older adults with OA. Information was sought on study and participant characteristics, detailed recording of application site, and systemic AE as well as withdrawals due to AE.

Results. The initial search yielded 953 articles of which 19 met eligibility criteria. Subjects receiving topical NSAID reported up to 39.3% application site AE, and up to 17.5% systemic AE. Five cases of warfarin potentiation with topical agents were reported, 1 resulting in gastrointestinal bleeding. In formal trials, the withdrawal rate from AE ranged from 0 to 21% in the topical agents, 0 to 25% in the oral NSAID, and 0 to 16% in the placebo group.

Conclusion. Although topical NSAID are safer than oral NSAID (fewer severe gastrointestinal AE), a substantial proportion of older adults report systemic AE with topical agents. The withdrawal rate due to AE with topical agents is comparable to that of oral NSAID. Given the safety profile and withdrawal rates described in this study, further data are needed to determine the incremental benefits of topical NSAID compared to other treatment modalities in older adults with OA. (First Release April 1 2010; J Rheumatol 2010;37:1236-43; doi:10.3899/jrheum.090935)

Key Indexing Terms: ADVERSE EFFECTS NONSTEROIDAL ANTIINFLAMMATORY AGENTS AGED

TOPICAL ADMINISTRATION **OSTEOARTHRITIS**

Osteoarthritis (OA) is common in older adults¹⁻³ and contributes to significant disability and loss of independence in this population. There is no cure for this disease and treatments focus on symptomatic relief, reducing disability, and improving quality of life⁴. Nonsteroidal antiinflammatory drugs (NSAID) are widely used in the treatment of OA in older adults despite the increased risk of toxicity in this population⁵. The OA Research Society International⁶ and the

Dr. Makris is supported by the National Institute on Aging T32 AG19134 Training Program in Aging Related Research and Clinical Epidemiology. Dr. Fraenkel receives support from NIAMS K23 AR048826.

U.E. Makris, MD, Rheumatology Research Fellow; M.J. Kohler, MD, Rheumatology Research Fellow, Section of Rheumatology, Department of Medicine, Yale University School of Medicine; L. Fraenkel, MD, MPH, Associate Professor of Medicine (Rheumatology), Yale University School of Medicine, Section Chief of Rheumatology, West Haven Veterans Affairs Healthcare System.

Address correspondence to Dr. U. Makris, Section of Rheumatology, Yale University School of Medicine, PO Box 208031, 300 Cedar Street, S-525 TAC, New Haven, CT 06520-8031. E-mail: una.makris@yale.edu Accepted for publication January 7, 2010.

American Academy of Orthopaedic Surgeons⁷ recent guidelines support topical NSAID as an effective adjunct or alternative to oral NSAID for treatment of knee OA. Although the safety of topical NSAID in older adults with OA has not been extensively studied, these agents have been widely used outside the United States as a presumably safe alternative for treatment of OA. The first agent, 1% diclofenac sodium, was approved in October 2007 for use in the United States.

Data suggest that some topical NSAID have comparable or somewhat lower efficacy than their oral counterparts⁸⁻¹³. Even if less effective, however, these agents are a reasonable treatment option if their safety profile is superior to that of oral NSAID. This is particularly true for older adults with OA, for whom data show that patients prefer safer medications, even if less effective¹⁴.

Although considerable data have been published on the safety of oral NSAID, less is known regarding the safety of topical NSAID specifically in older adults with OA¹⁵⁻²³. Given the burden of OA in older adults and the potential toxicities with NSAID administration, we undertook a review of the literature regarding the safety of topical agents to help inform patients and healthcare providers on safe prescribing

Personal non-commercial use only. The Journal of Rheumatology Copyright © 2010. All rights reserved.

From the Section of Rheumatology, Department of Medicine, Yale University School of Medicine, New Haven; and the Section of Rheumatology, Department of Veterans Affairs, Connecticut Healthcare System, West Haven, Connecticut, USA.

practices. Because of the heterogeneity of the data on this topic, we were unable to conduct a metaanalysis. Rather, this report is presented as a systematic review of the literature.

MATERIALS AND METHODS

A systematic search of Medline (1950 to November 2009), Scopus (including Embase), Web of Science, Cochrane databases, Dissertation abstracts and American College of Rheumatology meeting abstracts was performed to identify original randomized controlled trials (RCT), case reports, observational studies, letters, editorials, or dissertations reporting AE from topical NSAID in older adults with OA. Nonrandomized trials including case reports or case series were included since we wanted to identify all potential AE related to topical NSAID use. Relevant metaanalyses were reviewed; however, only original publications were included in this study. Bibliographies from all identified review articles and original articles were also reviewed for possible inclusion in the study.

Search strategy. The databases listed above were searched using variations of the following search strategy. The Medline search (via Ovid) included combinations of exploded Medical Subject Heading (MeSH) terms relevant to the drug class of interest (antiinflammatory agents, nonsteroidal, cyclooxygenase inhibitors), the drug administration (administration, topical, oral, pharmaceutical solutions, placebos, drug administration), the disease of interest (osteoarthritis, arthralgia, arthritis), the population of interest (aged, elderly), and, searching MeSH subheadings and textwords (side effects, adverse effects, chemically induced, NSAIDs, topical, gels, solutions, solvents, placebo, aged, elderly, geriatrics, seniors). The search strategy for Scopus and Web of Science was adjusted for the syntax appropriate for each database (see Appendix).

Selection criteria


Exclusion criteria for title and abstracts (Tier 1). Titles and abstracts identified from the initial review of the literature were excluded if the following criteria were met: (1) unrelated to topical NSAID; (2) unrelated to OA; (3) the title, abstract, and full text of the article were not available in English; (4) no abstract available; (5) the treatment groups were taking both oral and topical NSAID; (6) more than 1 indication for NSAID. For promising titles and abstracts with insufficient information, the full text was retrieved to review the Methods section in detail.

Exclusion criteria for articles (Tier 2). Full-text articles for titles and abstracts not meeting the above exclusion criteria were reviewed and excluded from the analysis if they fulfilled the following criteria: (1) mean age < 60 years old; (2) study duration < 2 weeks ("several" was assumed to be more than 2); (3) no mention of AE or inability to assign the AE to the study participant with OA.


Data abstraction. Two authors (MK and UM) used a standardized form to independently abstract data from each accepted article. Information was sought on study design, participant demographics, comorbidities, OA severity, number of target joints treated, frequency and amount of applied drug or placebo, detailed recording of application site, and systemic AE as well as withdrawals due to AE. An informal method was used among the authors to achieve consensus when discrepancies arose.

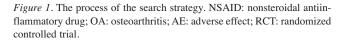
RESULTS

The initial search yielded 1048 citations, of which 95 were duplicates. Of the remaining 953 citations, 19 met our inclusion criteria and are described in this report^{8-11,13,24-37}. The majority of excluded articles in Tier 1 did not include a topical NSAID for the treatment of OA and many trials evaluated oral or topical NSAID for the treatment of non-OA conditions. Figure 1 depicts the process of the search strategy.



50 relevant citations (English, full-text)





Study characteristics. Of the 19 publications meeting eligibility criteria, 16 were RCT: 2 two-arm trials compared a topical to oral NSAID^{8,10}; 2 three-arm trials compared a topical to oral NSAID and placebo^{9,11}; one five-arm trial compared topical to oral NSAID, vehicle [dimethylsulfoxide (DMSO)], and placebo¹³; 2 RCT compared different topical agents^{34,35}; and 9 compared a topical NSAID to either a vehicle or placebo^{24-26,29-33,37}. Of the remaining 3 publications, one was a case series³⁶ and 2 were case reports^{27,28}.

The duration of RCT ranged from 2 to 12 weeks. Three of the 16 RCT were of 12 weeks' duration^{10,13,33}. In the 16 RCT, a total of 4428 subjects were randomized; 2043 subjects received a topical NSAID, 790 received an oral NSAID, 735 received the vehicle, and 860 received a placebo topical/oral agent or another topical agent³⁵. Table 1 shows each study design and duration, type and frequency of intervention, and control groups used, as well as sample sizes.

Personal non-commercial use only. The Journal of Rheumatology Copyright © 2010. All rights reserved.

Trial Du	Trial tration, wks	Study Arms	No. Topical Applications/day	Total	Topical Agent	No. of Subjects NSAID or Other ^a	Vehicle	Placebo
RCT: Topica	I NSAID vs	Vehicle and/or Placebo						
Altman ³⁷	8	2 g/hand diclofenac 1% gel Vehicle gel ^b	4	385	198	c	187	_
Baer ²⁴	6	1.3 ml diclofenac 1.5% solution Vehicle (contains DMSO ^d)	4	216	107	—	109	—
Bookman ²⁵	4	1.3 ml diclofenaci 1.5% solution Vehicle (contains DMSO) Placebo solution ^e	4	248	84	_	80	84
Bruhlmann ²⁰	5 2	180 mg diclofenac epolamine Placebo patch	2	103	51	—	—	52
Dreiser ²⁹	15 days	180 mg diclofenac epolamine Placebo patch	2	155	78	_	_	77
Grace ³⁰	2	2.5 g diclofenac 2% gel Vehicle gel ^f	3	74	38	_	36	—
Niethard ³¹	3	4 g diclofenac 1.16% gel Placebo gel	4	237	117	_	_	120
Ottillinger ³²	4	3 g eltenac gel: 0.1% (9mg), 0.3% (27 mg) 1% (90 mg) ^g Placebo gel ^e	, 3	237	59,60,59	_	_	59
Roth ³³	12	1.3 ml diclofenac 1.5% solution Vehicle (contains DMSO)	4	326	164	—	162	_
RCT: Topica	l NSAID vs	Oral NSAID ^h +/- Vehicle +/- Placebo						
Dickson ⁸	4	1 g piroxicam 0.5% gel 400 mg ibuprofen PO tid	3	235	117	118	—	—
Rother ⁹	6	110 mg ketoprofen gel 100 mg celecoxib PO bid Placebo (PO and gel)	2	397	138	132	_	127
Sandelin ¹¹	4	3 g eltenac 1% gel 50 mg diclofenac PO bid	3	281	124	78	_	79
Simon ¹³	12	Placebo (PO bid and gel tid) 1.2 ml diclofenac 1.5% solution 100 mg diclofenac SR PO daily Vehicle (contains DMSO) Placebo (PO and solution ⁱ)	4	623	154	151	161	157
Tugwell ¹⁰	12	1.55 ml diclofenac 1.5% solution 50 mg diclofenac PO tid ^j	3	622	311	311	_	_
RCT: Topica	l NSAID vs	Topical Agent						
Waikakul ³⁴	4	1 g ketoprofen gel 1 g diclofenac emulgel	4	85	43	42	_	_
Widrig ³⁵	3	Ibuprofen 5% gel Arnica gel ^k	3	204	99	105	—	—
Yip ³⁶ Case Report	> 2 s	Methylsalicylate ointment	Variable	4	4	—	_	—
Chow ²⁷	2	Methylsalicylate ointment	"regularly"	1	1	_	_	_
Cooper ²⁸	2	Traxam gel ¹	_	1	1	_	_	_

Table 1. Characteristics of trials comparing efficacy and safety of topical NSAID vs oral NSAID vs placebo for OA.

^a Widrig³⁵ used arnica gel in the second arm, not an NSAID. ^b Vehicle gel composed of isopropyl alcohol, propylene glycol, cocoyl caprylocaprate, mineral oil, ammonia solution, perfume cream 45/3, carbomer 980, polyoxyl 20 cetostearyl ether, and purified water. ^c Not mentioned in the text. ^d DMSO is a carrier (absorption enhancer), without active NSAID, composed of dimethylsulphoxide (45.5%), propylene glycol, glycerin, ethanol, and water. ^e Placebo topical agent used a token amount of DMSO, 4.55% wt/wt. ^f Vehicle gel composed of pluronic lecithin organogel base. ^g Ottillinger included 3 topical NSAID study arms; carrier composed of transparent polyacrylic acid gel with 2-propanol (no penetration enhancer). ^h Subjects receiving topical and oral NSAID received appropriate placebo drug. ⁱ Modified placebo solution composed of 2.3% DMSO. ^j Placebo solution used with oral diclofenac was modified carrier using 2.3% DMSO. ^k Arnica gel composed of 50 g tincture/100 g, DER 1:20 arnica. ¹ Traxam gel composed of biphenylacetic acid 3% pet, carbomer 10% aqueous, isopropanolamine 1% aqueous.

The site of OA in 14 of 16 RCT included the knee; 2 trials evaluated hand OA^{35,37}. In 7 of the RCT, subjects were permitted to treat more than one affected joint^{9-11,24,25,33,37}. Among the RCT, the measurement tools for documenting pain and physical function scores varied and included the Western Ontario and McMaster Universities Osteoarthritis

Personal non-commercial use only. The Journal of Rheumatology Copyright © 2010. All rights reserved.

Index [WOMAC; visual analog scale (VAS) or Likert scale], Lequesne index of severity (knee) and algofunctional index, Husskison's VAS, and Goldberg's knee score, among others tools. The quality of RCT also varied. The Jadad score³⁸ uses a 5-point scale (0-2 = low, 3-5 = high) to assess the quality of clinical trials based on randomization, blinding, and accountability of all patients including withdrawals. Using the Jadad scale, 10 of the 16 RCT scored a five, 2 scored a four, 2 scored a three, and 2 scored a two.

Participant characteristics. The mean age of participants varied between 60 and 67 years. The range of the proportion of females among the RCT was 52% to 91%. Reporting of exclusion criteria varied among the 16 RCT. Eight RCT^{10,11,13,24-26,33,34} documented detailed exclusion criteria based on risk factors for oral NSAID-induced toxicity³² including corticosteroid use, known sensitivity to NSAID or ASA³⁰, renal, hepatic and/or peptic ulcer disease⁸, history of gastrointestinal (GI) bleeding within 3 years of the study³¹, clinical or laboratory evidence of a hematopoietic disorder^{30,31}, history of alcohol or drug abuse, and known skin disease at the application site^{8,30,35}. Comorbid conditions were mentioned only in the case series and case reports, where 5 subjects were anticoagulated for cardiac valve replacements and one subject had known chronic venous leg ulcers.

Of the 16 RCT, one study¹³ described concomitant use of GI protection; participants were allowed to continue stable treatment or start treatment with a proton-pump inhibitor if a GI AE occurred during the trial. Nearly all the RCT (14 of 16) allowed the use of acetaminophen (\leq 2-4 grams) for breakthrough pain. Six of the 16 RCT permitted ASA (\leq 325 mg/day) for cardiovascular prophylaxis^{10,13,24,25,33,35}.

Safety. Methods used to report AE varied widely among RCT and included patient report (daily vs weekly), diary assessments, questionnaires, clinical observation, and/or blood testing. The ranges of subjects in the RCT reporting application site and systemic AE are listed in Tables 2 and 3, respectively.

Table 2. Application site adverse effects among RCT.

Of the application site AE, dry skin, erythema, irritation, paresthesias, and pruritus were reported most commonly, especially among the topical NSAID, vehicle, and placebo groups. Of the systemic AE, GI complaints and headache were reported most frequently, among both topical and oral NSAID groups. Anemia, liver function test and renal abnormalities, and "severe" GI AE (defined as events that produced significant impairment of functioning or incapacitation and were a definite hazard to patient's health)¹⁰ were more numerous among oral NSAID users.

The case series³⁶ and one of the case reports²⁷ describe the potentiation of warfarin anticoagulation with methylsalicylate ointment (manifested as a rise in International Normalized Ratio) in 5 subjects resulting in GI bleeding in one subject. The other case report²⁸ described allergic contact dermatitis from the buffering agent, isopropanolamine, in Traxam gel (confirmed by patch testing) in one subject with known chronic venous stasis ulcers.

The proportion of withdrawals from AE and perceived lack of efficacy are listed in Table 4.

DISCUSSION

To our knowledge this is the first systematic review evaluating the safety of topical NSAID in older adults with OA. Evans and colleagues published a review on tolerability of topical NSAID in the elderly²² reiterating that previous studies have shown a preponderance of local skin sensitivity, contact dermatitis, and photodermatitis with topical NSAID use. The authors summarized their record-linkage case-control study from Scotland, with 1103 patients (78% were "aged over 50 years"), on the risk of upper GI bleeding and perforation associated with topical NSAID use. They concluded that there was no significant independent association between exposure to topical NSAID and upper GI toxicity [adjusted odds ratio for concomitant oral NSAID use and ulcer-healing drugs was 1.06 (95% CI 0.6–1.88)]²³. Further, in their review, Evans and colleagues²² report unpublished data from a similar analysis evaluating patients

	Treatment Group/Drug Administration (range, %)				
Adverse Effects	Topical	PO	Vehicle*	Placebo	
Dry skin	0.79–39.3	1-2.6	11.2-25.3	1-3.2	
Rash NOS	0.8-13	0-2	1.2-13.9	0	
Rash [†]	1.4-21	0-13.6	_	0-16.5	
Dermatitis ^{††}	0-4.8	0.7-1	3.1	0-0.6	
Paresthesia	0-14	0.6	1.1-22	0.6–6	
Pruritus	0-11	0-3.8	0–8	0–4	
Urticaria	0.3-1.4	0.3-0.8	_	0.8	
Vesiculobullous rash	0.6-5	0	0	_	

* Vehicle contains DMSO or pluronic lecithin organogel base, or isopropyl alcohol, propylene glycol, cocoyl caprylocaprate, mineral oil, ammonia solution, perfume cream 45/3, carbomer 980, polyoxyl 20 cetostearyl ether, and purified water. [†] Rash grouped as erythema, irritation, "local effects," exanthema. ^{††} Dermatitis includes allergic dermatitis, contact dermatitis, and contact eczema. NOS: not otherwise specified.

Personal non-commercial use only. The Journal of Rheumatology Copyright © 2010. All rights reserved.

Table 3.	Systemic	adverse	events	among	RCT.
----------	----------	---------	--------	-------	------

	Treatment Group/Drug Administration (range, %)					
Adverse Effects	Topical	PO	Vehicle*	Placebo		
Upper GI NOS ⁸	10.3	8.5	_	_		
GI NOS ^{8,11}	2.6-4.8	0.8-13.4	_	7.3		
Abdominal pain	1.4-12	3-22	0.9-3.1	0.6-2.4		
Dyspepsia	0.7-15	3-26	0.9–5	0.8-6		
Gastritis	0.9-2.2	0	0	0-2.4		
Nausea	0-8	2-13	0.6-5.6	0		
Diarrhea	0–9	1.5-17	0-2	0–4		
Constipation	0.9-8	0-10	0.6-1	1		
GI bleed**	0-1	0-2	0-1.2	0		
Halitosis	0-5	0.3	0-1.2	0		
Liver function abnormality	0-6.9	7.9-19.6	1.3-5.3	0.6-4.2		
Renal abnormality [†]	0-7.6	7.2-10	6	0-5.7		
Change in hemoglobin	0-2.1	5.8-10	3.3	4.9		
Respiratory disorder ^{††}	0-3.2	2-5.3	0.5-2.5	3.8		
CNS NOS ^{8,11}	6-9.5	6.8-7.3	_	4.9		
Dizziness	0.6-1.2	4	0	_		
Vertigo	0-1	_	_	_		
Headache	5-17.5	6-17.2	4.3–13	11.5		

* Vehicle contains DMSO, pluronic lecithin organogel base, or isopropyl alcohol, propylene glycol, cocoyl caprylocaprate, mineral oil, ammonia solution, perfume cream 45/3, carbomer 980, polyoxyl 20 cetostearyl ether, and purified water. ** GI bleed includes melena and rectal hemorrhage.[†] Percentage of patients changing from normal to abnormal creatinine clearance (ml/min). ^{††} Respiratory disorder includes asthma, cough, and dyspnea. GI: gastrointestinal; NOS: not otherwise specified; CNS: central nervous system.

over age 65 years, suggesting that in older adults topical NSAID may convey a slightly higher risk of GI AE (adjusted OR 1.78, 95% CI 0.91–3.46). These case-control studies had several limitations, as they did not control for medical history of GI events. Also, the authors were unable to adequately determine the temporal relationship between exposure to topical NSAID and GI toxicity.

Altman and colleagues recently presented results (in abstract form) from post hoc analyses of pooled data from 3 similar 12-week randomized double-blind parallel-group multicenter trials comparing safety and efficacy of topical diclofenac 1% gel with vehicle in subjects aged < 65 years and \geq 65 years with knee OA. They found that application site AE occurred in 5.6% and 8.8% of patients treated with topical diclofenac aged < 65 and \geq 65 years, respectively. The rates of GI AE were similar in both treatment and age groups (range between 4.0% and 5.1%). The authors concluded that topical diclofenac was generally well tolerated,

Table 4. Range of proportion of withdrawals from randomized controlled trials due to adverse effects and perceived lack of efficacy.

	Adverse Effects, %	Perceived Lack of Efficacy, %
Topical NSAID	0-21	0–17
Oral NSAID	0-25	2–3
Placebo	0–16	0-12

NSAID: nonsteroidal antiinflammatory drugs.

with similar AE rates in participants < 65 and ≥ 65 years of age (unpublished observations).

Previous metaanalyses evaluating topical NSAID focused on subjects with sports injuries, musculoskeletal pain (acute and chronic), or inflammatory arthritis³⁹⁻⁴⁵ who typically were younger than age 65 years. These reviews concluded that topical NSAID are a safe alternative to oral NSAID. In the present review, several findings suggest that there may be additional safety concerns associated with the use of topical NSAID in older adults with OA.

In our systematic review, topical NSAID users reported fewer severe GI events (as defined above) compared to oral NSAID users; however, we found that up to 39.3% of older adults reported an application site AE and, despite the low (6%) systemic absorption of topical NSAID^{46,47}, up to 15% reported a GI-related systemic AE with these agents. Moreover, in the studies reviewed, the withdrawal rate due to AE with topical agents was comparable to that of oral NSAID.

Topical NSAID differ by the active medication, vehicle components, formulations (gel, solution, cream, plaster, patch), and presence of a penetration enhancer (which improves transdermal drug delivery). Any of these components may contribute to application site toxicity. As suggested in the literature, and corroborated in our review, the vehicle or carrier may contribute to the toxicity associated with topical NSAID²⁵, as seen with the application site reactions due to DMSO. Other AE, such as halitosis and body odor,

Personal non-commercial use only. The Journal of Rheumatology Copyright © 2010. All rights reserved.

may also result from application of DMSO from the metabolite dimethyl sulfide producing a garlic-like odor²⁵. The withdrawal rate of participants receiving the vehicle arm, containing DMSO, was reported by up to 8% due to AE and up to 26% for perceived lack of efficacy. In the case report by Cooper and Shaw²⁸, patch testing revealed the buffering agent, isopropanolamine, to be the culprit for allergic contact dermatitis rather than the NSAID itself. The methods by which AE are reported in these trials do not permit a detailed analysis of toxicity by dose; this is important especially for RCT that allowed for more than one joint to be treated. Lastly, we found a comparable withdrawal rate due to AE between the topical and oral NSAID groups. Together, these data suggest that topical NSAID are not entirely safe in this patient population.

There are several limitations to our review. First, because of the wide range of study designs used in RCT we were unable to perform quantitative analyses to better define the specific risks associated with topical NSAID. Second, this review is unable to comment on topical NSAID safety in specific subgroups of older adults. The RCT included in this analysis did not identify subsets of older populations (for example, age ranges 65–74, 75–84, 85+), nor did they focus recruitment solely on older populations. We chose a mean age of 60 years as the cutoff definition for "elderly," as only 3 publications^{28,31,32} fulfilled our criteria with the more stringent age criterion of 65 years. This finding corroborates previous research on deficiencies in reporting of age data in clinical trials of arthritis as well as underrepresentation of elderly in OA clinical trials^{10,48,49}.

The design of the RCT, while appropriate to examine efficacy, may limit the ability to draw statistical conclusions about safety. In older adults, where multiple comorbidities are frequent, reporting of risk factors and concomitant medication use is critical. Moreover, RCT frequently exclude subjects with risk factors for NSAID-induced toxicity (as required by regulators and ethics review boards), thus likely underestimating the AE profile we may expect to see in the general older adult population. "Real-world" trials comparing topical agents to placebo would be more likely to have generated data relevant for patients most in need of a safer alternative to oral NSAID.

Another study limitation is the lack of uniformity in recording and reporting of AE. The reporting of specific AE varied considerably between studies, resulting in ambiguity in interpreting some of the groups of AE. For example, several studies used AE categories such as "GI NOS," "Upper GI NOS," "Rash" without including the specific signs or symptoms. We reported the AE results as ranges because of the heterogeneity among the studies; however, the ranges do not take into account the quality of the studies (as described in the Results section). We sought to identify any AE that was reported in the studies. In addition, although 7 RCT allowed topical NSAID to be used for multiple joints, and the trials varied in the number of topical applications per day, the data are insufficient to permit evaluation of a possible dose effect.

Other specific limitations were encountered while initially creating selection criteria for inclusion into this review. Several publications were excluded because they did not differentiate between participants receiving topical NSAID and those receiving oral NSAID. The authors acknowledge that considerable literature exists on several other topical NSAID and their toxicity/safety (i.e., ketoprofen and photoallergy⁵⁰); however, these publications were not included in this study as they were often unrelated to OA or older adults. Kneer, et al⁵¹ recently published a multiple-dose, open-label, longterm (18 months) study on the safety of topical ketoprofen (in Transfersome) in subjects (median age 63 years) with joint pain, musculoskeletal pain, stiffness, or soft tissue inflammation; 69% of the subjects were treated for OA. Erythema and pruritus were the most common AE and there were no reports of GI bleeding or "major, treatment induced changes" in laboratory values or vital signs. While this was the first study to report AE for an extended exposure, we were unable to assign AE to the subjects with OA, thus this study was excluded from our systematic review.

As the literature suggests⁵², in order to obtain the information needed to guide decision-making in older adults with OA, observational studies that include participants with various comorbidities (such as hypertension, diabetes, gastroesophageal reflux disease, renal insufficiency, and conditions requiring anticoagulation) are needed. Future studies should also consider the effect^{13,24,25,33} that the topical NSAID vehicle/carrier may have on both application site and systemic AE. Examination of drug-related effects, including vehicles used and total dose⁵¹, is also critical in order to assess tolerability.

Despite the limitations and heterogeneity of existing data, our systematic review provides important insights into the safety of topical NSAID in older adults with OA. The literature supports that topical NSAID are almost as effective and carry a lower risk of severe AE (gastrointestinal) compared to oral NSAID, although topical NSAID users do report non-life-threatening gastrointestinal events and many application site AE. While topical NSAID are safer than oral NSAID, given the AE profile and withdrawal rates we describe, further data are needed to quantify the incremental benefits of these agents compared to other treatment modalities for older adults with OA.

ACKNOWLEDGMENT

We thank Jan Glover from the Cushing-Whitney Yale Medical Library for her expertise in conducting the search strategy for this systematic review.

Appendix. Ovid Medline search strategy.

- 1 exp Anti-Inflammatory Agents, Non-Steroidal/
- 2 exp Cyclooxygenase Inhibitors/

Personal non-commercial use only. The Journal of Rheumatology Copyright © 2010. All rights reserved.

- 3 exp Cyclooxygenase 2 Inhibitors/
- 4 NSAIDs.tw.
- 5 1 or 2 or 3 or 4
- 6 exp Administration, Topical/
- 7 exp Administration, Oral/
- 8 exp Pharmaceutical Solutions/
- 9 exp Placebos/
- 10 exp Drug Administration Schedule/
- 11 6 or 7 or 8 or 9 or 10
- 12 exp Osteoarthritis/
- 13 exp Arthralgia/
- 14 Arthritis/
- 15 osteoarthritis.tw.
- 16 12 or 13 or 14 or 15
- 17 (gel or gels or solution\$ or solvent\$).mp.
- 18 placebo\$.tw.
- 19 (topical adj NSAIDs).tw.
- 20 exp Aged/
- 21 elderly.mp.
- 22 (aged or geriatric\$ or seniors).tw.
- 23 11 or 17 or 18 or 19
- 24 20 or 21 or 22
- 25 5 and 23 and 16 and 24
- 26 randomized controlled trial.pt.
- 27 controlled clinical trial.pt.
- 28 randomized controlled trials.sh.
- 29 random allocation.sh.
- 30 double blind method.sh.
- 31 single blind method.sh.
- 32 26 or 27 or 28 or 29 or 30 or 31
- 33 (animals not humans).sh.
- 34 32 not 33
- 35 clinical trial.pt.
- 36 exp Clinical Trial/
- 37 (clin\$ adj25 trial\$).ti,ab.
- 38 ((singl\$ or doubl\$ or trebl\$ or tripl\$) adj25 (blind\$ or mask\$)).ti,ab.
- 39 placebos.sh.
- 40 placebo\$.ti,ab.
- 41 random\$.ti,ab.
- 42 research design.sh.
- $43\ \ 35\ or\ 36\ or\ 37\ or\ 38\ or\ 39\ or\ 40\ or\ 41\ or\ 42$
- 44 43 not 33
- 45 44 not 34
- 46 comparative study.sh.
- 47 exp evaluation studies/
- 48 follow up studies.sh.
- 49 prospective studies.sh.
- 50 (control\$ or prospectiv\$ or volunteer\$).ti,ab.
- $51 \ \ 46 \ or \ 47 \ or \ 48 \ or \ 49 \ or \ 50$
- 52 51 not 33
- 53 52 not (34 or 45)

REFERENCES

- 1. Dawson J, Linsell L, Zondervan K, Rose P, Randall T, Carr A, et al. Epidemiology of hip and knee pain and its impact on overall health status in older adults. Rheumatology 2004;43:497-504.
- Peat G, McCarney R, Croft P. Knee pain and osteoarthritis in older adults: a review of community burden and current use of primary health care. Ann Rheum Dis 2001;60:91-7.
- Felson DT. The epidemiology of knee osteoarthritis: results from the Framingham Osteoarthritis Study. Semin Arthritis Rheum 1990:20:42-50.
- 4. Bellamy N, Kirwan J, Boers M, Brooks P, Strand V, Tugwell P, et al. Recommendations for a core set of outcome measures for future

phase III clinical trials in knee, hip, and hand osteoarthritis. Consensus development at OMERACT III. J Rheumatol 1997;24:799-802.

- Bateman DN, Kennedy JG. Non-steroidal anti-inflammatory drugs and elderly patients. BMJ 1995;310:817-8.
- Zhang W, Moskowitz RW, Nuki G, Abramson S, Altman RD, Arden N, et al. OARSI recommendations for the management of hip and knee osteoarthritis, Part II: OARSI evidence-based, expert consensus guidelines. Osteoarthritis Cartilage 2008;16:137-62.
- American Academy of Orthopaedic Surgeons: Treatment of osteoarthritis of the knee (non-arthroplasty). [Internet. Accessed February 19, 2010.] Available from: http://www.aaos.org/Research/guidelines/GuidelineOAKnee.asp
- Dickson DJ. A double-blind evaluation of topical piroxicam gel with oral ibuprofen in osteoarthritis of the knee. Curr Ther Res Clin Exp 1991;49:199-207.
- Rother M, Lavins BJ, Kneer W, Lehnhardt K, Seidel EJ, Mazgareanu S. Efficacy and safety of epicutaneous ketoprofen in Transfersome (IDEA-033) versus oral celecoxib and placebo in osteoarthritis of the knee: multicentre randomised controlled trial. Ann Rheum Dis 2007;66:1178-83.
- Tugwell PS, Wells GA, Shainhouse JZ. Equivalence study of a topical diclofenac solution (Pennsaid) compared with oral diclofenac in symptomatic treatment of osteoarthritis of the knee: a randomized controlled trial. J Rheumatol 2004;31:2002-12.
- Sandelin J, Harilainen A, Crone H, Hamberg P, Forsskahl B, Tamelander G. Local NSAID gel (Eltenac) in the treatment of osteoarthritis of the knee. A double blind study comparing Eltenac with oral diclofenac and placebo gel. Scand J Rheumatol 1997;26:287-92.
- Underwood M, Ashby D, Cross P, Hennessy E, Letley L, Martin J, et al. Advice to use topical or oral ibuprofen for chronic knee pain in older people: randomised controlled trial and patient preference study. BMJ 2008;336:138-42.
- Simon LS, Grierson LM, Naseer Z, Bookman AA, Zev Shainhouse J. Efficacy and safety of topical diclofenac containing dimethyl sulfoxide (DMSO) compared with those of topical placebo, DMSO vehicle and oral diclofenac for knee osteoarthritis. Pain 2009;143:238-45.
- Fraenkel L, Wittink DR, Concato J, Fried T. Informed choice and the widespread use of antiinflammatory drugs. Arthritis Rheum 2004;51:210-4.
- Andrews PA, Sampson SA. Topical non-steroidal drugs are systemically absorbed and may cause renal disease. Nephrol Dial Transpl 1999;14:187-9.
- 16. Garcia Rodriguez LA, Jick H. Risk of upper gastrointestinal bleeding and perforation associated with individual non-steroidal anti-inflammatory drugs. Lancet 1994;343:769-72.
- Langman MJ, Weil J, Wainwright P, Lawson DH, Rawlins MD, Logan RF, et al. Risks of bleeding peptic ulcer associated with individual non-steroidal anti-inflammatory drugs. Lancet 1994;343:1075-8.
- Gabriel SE, Jaakkimainen L, Bombardier C. Risk for serious gastrointestinal complications related to use of nonsteroidal anti-inflammatory drugs. A meta-analysis. Ann Intern Med 1991;115:787-96.
- Jick H, Derby LE, Garcia Rodriguez LA, Jick SS, Dean AD. Liver disease associated with diclofenac, naproxen, and piroxicam. Pharmacotherapy 1992;12:207-12.
- Ophaswongse S, Maibach H. Topical nonsteroidal antiinflammatory drugs: allergic and photoallergic contact dermatitis and phototoxicity. Contact Dermatitis 1993;29:57-64.
- Zimmerman J, Siguencia J, Tsvang E. Upper gastrointestinal hemorrhage associated with cutaneous application of diclofenac gel. Am J Gastroenterol 1995;90:2032-4.

Personal non-commercial use only. The Journal of Rheumatology Copyright © 2010. All rights reserved.

- Evans JMM, MacDonald TM. Tolerability of topical NSAIDs in the elderly — Do they really convey a safety advantage? Drug Aging 1996;9:101-8.
- Evans JM, McMahon AD, McGilchrist MM, White G, Murray FE, McDevitt DG, et al. Topical non-steroidal anti-inflammatory drugs and admission to hospital for upper gastrointestinal bleeding and perforation: a record linkage case-control study. BMJ 1995;311:22-6.
- Baer PA, Thomas LM, Shainhouse Z. Treatment of osteoarthritis of the knee with a topical diclofenac solution: a randomised controlled, 6-week trial. BMC Musculoskelet Disord 2005;6:44.
- Bookman AA, Williams KS, Shainhouse JZ. Effect of a topical diclofenac solution for relieving symptoms of primary osteoarthritis of the knee: a randomized controlled trial. CMAJ 2004;171:333-8.
- Bruhlmann P, Michel BA. Topical diclofenac patch in patients with knee osteoarthritis: a randomized, double-blind, controlled clinical trial. Clin Exp Rheumatol 2003;21:193-8.
- Chow WH, Cheung KL, Ling HM, See T. Potentiation of warfarin anticoagulation by topical methylsalicylate ointment. J R Soc Med 1989;82:501-2.
- Cooper SM, Shaw S. Contact allergy to isopropanolamine in Traxam[®] gel. Contact Dermatitis 1999;41:233-4.
- Dreiser RL, Tisne-Camus M. DHEP plasters as a topical treatment of knee osteoarthritis — a double-blind placebo-controlled study. Drug Exp Clin Res 1993;19:117-23.
- Grace D, Rogers J, Skeith K, Anderson K. Topical diclofenac versus placebo: a double blind, randomized clinical trial in patients with osteoarthritis of the knee. J Rheumatol 1999;26:2659-63.
- Niethard FU, Gold MS, Solomon GS, Liu J-M, Unkauf M, Albrecht HH, et al. Efficacy of topical diclofenac diethylamine gel in osteoarthritis of the knee. J Rheumatol 2005;32:2384-92.
- Ottillinger B, Gomor B, Michel BA, Pavelka K, Beck W, Elsasser U. Efficacy and safety of Eltenac gel in the treatment of knee osteoarthritis. Osteoarthritis Cartilage 2001;9:273-80.
- 33. Roth SH, Shainhouse JZ. Efficacy and safety of a topical diclofenac solution (Pennsaid) in the treatment of primary osteoarthritis of the knee: a randomized, double-blind, vehicle-controlled clinical trial. Arch Intern Med 2004;164:2017-23.
- Waikakul S, Penkitti P, Soparat K, Boonsanong W. Topical analgesics for knee arthrosis: A parallel study of ketoprofen gel and diclofenac emulgel. J Med Assoc Thailand 1997;80:593-7.
- Widrig R, Suter A, Saller R, Melzer J. Choosing between NSAID and arnica for topical treatment of hand osteoarthritis in a randomised, double-blind study. Rheumatol Int 2007;27:585-91.
- Yip AS, Chow WH, Tai YT, Cheung KL. Adverse effect of topical methylsalicylate ointment on warfarin anticoagulation: an unrecognized potential hazard. Postgrad Med J 1990;66:367-9.
- Altman RD, Dreiser RL, Fisher CL, Chase WF, Dreher DS, Zacher J. Diclofenac sodium gel in patients with primary hand osteoarthritis: a randomized, double-blind, placebo-controlled trial. J Rheumatol 2009;36:1991-9.

- Jadad AR, Moore RA, Carroll D, Jenkinson C, Reynolds DJ, Gavaghan DJ, et al. Assessing the quality of reports of randomized clinical trials: is blinding necessary? Control Clin Trials 1996;17:1-12.
- Mason L, Moore RA, Edwards JE, Derry S, McQuay HJ. Topical NSAIDs for chronic musculoskeletal pain: systematic review and meta-analysis. BMC Musculoskelet Disord 2004;5:28.
- Mason L, Moore RA, Edwards JE, Derry S, McQuay HJ. Topical NSAIDs for acute pain: a meta-analysis. BMC Fam Pract 2004;5:10.
- Moore RA, Tramer MR, Carroll D, Wiffen PJ, McQuay HJ. Quantitive systematic review of topically applied non-steroidal anti-inflammatory drugs. BMJ 1998;316:333-8.
- 42. Zacher J, Altman R, Bellamy N, Bruhlmann P, Da Silva J, Huskisson E, et al. Topical diclofenac and its role in pain and inflammation: an evidence-based review. Curr Med Res Opin 2008;24:925-50.
- Towheed TE. Pennsaid[®] therapy for osteoarthritis of the knee: A systematic review and metaanalysis of randomized controlled trials. J Rheumatol 2006;33:567-73.
- Touma Z, Chen L, Arayssi T. Topical nonsteroidal anti-inflammatory drugs in the treatment of osteoarthritis. Future Rheumatol 2007;2:163-75.
- 45. Petersen B, Rovati S. Diclofenac epolamine (Flector) patch: evidence for topical activity. Clin Drug Investig 2009;29:1-9.
- Novartis. Prescribing information for Voltaren Gel (diclofenac sodium topical gel). 2007.
- 47. Rainsford KD, Kean WF, Ehrlich GE. Review of the pharmaceutical properties and clinical effects of the topical NSAID formulation, diclofenac epolamine. Curr Med Res Opin 2008;24:2967-92.
- Rochon PA, Fortin PR, Dear KB, Minaker KL, Chalmers TC. Reporting of age data in clinical trials of arthritis. Deficiencies and solutions. Arch Intern Med 1993;153:243-8.
- 49. Liberopoulos G, Trikalinos NA, Ioannidis JP. The elderly were under-represented in osteoarthritis clinical trials. J Clin Epidemiol 2009;62:1218-23.
- Diaz RL, Gardeazabal J, Manrique P, Raton JA, Urrutia I, Rodriguez-Sasiain JM, et al. Greater allergenicity of topical ketoprofen in contact dermatitis confirmed by use. Contact Dermatitis 2006;54:239-43.
- 51. Kneer W, Rother I, Rother M, Seidel E. A multiple-dose, open-label, safety, compliance, and usage evaluation study of epicutaneously applied Diractin (ketoprofen in Transfersome) in joint/ musculoskeletal pain or soft tissue inflammation. Curr Drug Saf 2009;4:5-10.
- 52. Vandenbroucke JP, Psaty BM. Benefits and risks of drug treatments: how to combine the best evidence on benefits with the best data about adverse effects. JAMA 2008;300:2417-9.

Personal non-commercial use only. The Journal of Rheumatology Copyright © 2010. All rights reserved.

Makris, et al: Topical NSAID and older adults